


### Recommended for...

intense LEVEL OF TRANSIT	TRAFFIC	AREA	TYPE OF DIRT
<ul> <li>large companies</li> </ul>	• pedestrian	<ul> <li>outdoor roofed</li> </ul>	• coarse ****
<ul> <li>supermarkets</li> </ul>	<ul> <li>wheel chairs</li> </ul>	<ul> <li>outdoor</li> </ul>	•fine ★★★
<ul> <li>office buildings</li> </ul>			• moisture 🔸

### Brush upper infill is only available in black

#### Brushes colours






### Highlights (I)



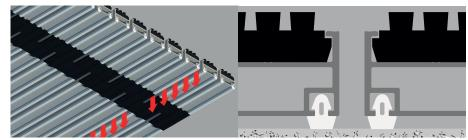
EXPERT is a long-lasting entrance mat that provides an exclusive look to building entrances. It is composed of aluminium profiles in which a cleaning element has been inserted

Its principle of action is as follows: dust particles, small stones, and moisture are detached from the footwear, and get deposited between the profiles of the mat. In this way they are trapped, so that the next visitor will not drag them inside. Every so often it will suffice to simply roll up the mat and remove the captured dirt accumulated in the matwell in which it is housed



EXPERT is supplied completely finished and does not require any type of installation or adjustment, it only has to be housed in its matwell (recessed), in this way

- dirt accumulated between profiles since last cleaning can be easily removed, matwell acts as a collector tank
- · matwell keeps the mat still, otherwise it would be moved by footfall
- matwell ensures that mat surface is flush with the surrounding floor, this prevents people from tripping



The main feature that makes EXPERT superior lies in its innovative connection system between profiles which uses a polyamide hinge, this allows ALL THE DIRT gathered between the profiles to remain deposited at the bottom of the matwell, it will suffice to simply roll up the mat and remove the captured dirt accumulated in the matwell in which it is housed

In the development of EXPERT special emphasis has been placed on sound insulation. In order to achieve total acoustic insulation, a 2,5 mm-thick piece of rubber is inserted by mechanical means into both ends of the bottom of each profile, this prevents any metallic noise from sounding. Acoustic insulation systems that use adhesive foam are less effective than the system used in EXPERT


## Highlights (II)



We have all the necessary cutting machinery for the manufacture of mats of any size and shape, however complex they may be

For the manufacture of any mat with a non-rectangular shape there are two alternatives:

- 1. from a blueprint made by a CAD / CAM programme
- 2. by means of a template taken in situ, cutting a rigid material (for example, a piece of PVC flooring, or carpet) in the shape of the matwell



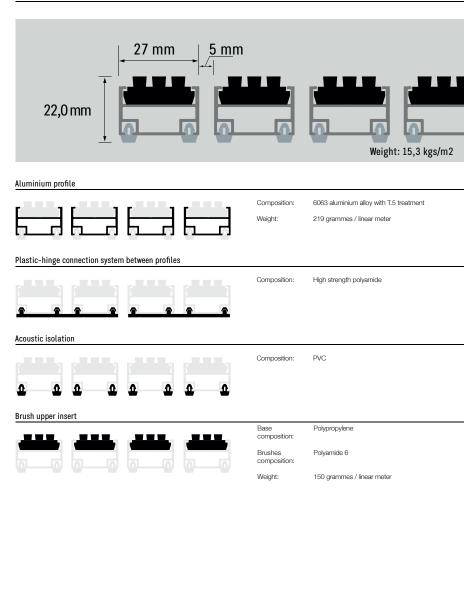
Aluminium L-shaped profile for construction of built-in matwell frame. It is optional, its placement is not essential

- It is reversible (unequal sides), in one position it is valid for REXMAT 17, and in the other it is valid for REXMAT 22
- Available in 3-metre strips. It is supplied in its original format, or in already mitred sections, completely finished, and with the necessary connecting pieces ( corner joint or straight joint ). In this way, at the installation point it will only be necessary to join the sections and to tighten the Allen screws that are built into the connecting pieces
- Designed to be grouted with mortar

## Position of the model in the range

LEVEL OF TRANSIT AREA	OUTDOORS	ROOFED OUTDOORS	INDOOR
EXTREME	EXPERT 27 rubber	EXPERT 27 rubber	
Typical uses: • airports, train stations • shopping centres • hospitals	EXPERT 27 brushes	EXPERT 27 carpet EXPERT 27 brushes	EXPERT 27 carpet
	HERCULES 27 rubber	HERCULES 27 rubber HERCULES 27 carpet	HERCULES 22 carpet
	HERCULES 27 brushes	HERCULES 27 brushes	
INTENSE	REXMAT 22 rubber	REXMAT 22 rubber	
Typical uses:		<b>REXMAT 22 carpet</b>	<b>REXMAT 22</b> carpet
<ul> <li>large companies</li> </ul>	REXMAT 22 brushes	REXMAT 22 brushes	
<ul> <li>supermarkets</li> <li>office buildings</li> </ul>	EXPERT 22 rubber	EXPERT 22 rubber	
onice buildings	EXPERT 22 brushes	EXPERT 22 carpet EXPERT 22 brushes	EXPERT 22 carpet
HIGH	REXMAT 17 rubber	REXMAT 17 rubber	
Typical uses:	REXMAT 17 brushes	REXMAT 17 carpet REXMAT 17 brushes	REXMAT 17 carpet
<ul> <li>medium-sized companies</li> <li>supermarkets</li> </ul>			
- Supermarkets	EXPERT 17 rubber	EXPERT 17 rubber EXPERT 17 carpet	EXPERT 17 carpet
	EXPERT 17 brushes	EXPERT 17 brushes	
MEDIUM	REXMAT 13 rubber	REXMAT 13 rubber	
Typical uses:	DEVMAT 10 househoe	REXMAT 13 carpet	REXMAT 13 carpet
<ul> <li>small businesses</li> <li>neighbourhood communities</li> </ul>	REXMAT 13 brushes	REXMAT 13 brushes	
LIGHT	REXMAT 10 rubber	REXMAT 10 rubber	
Typical uses: • personal dwellings • small shops	REXMAT 10 brushes	REXMAT 10 carpet REXMAT 10 brushes	REXMAT 10 carpet

# Technical specifications



rexmať