### **HERCULES 27 rubber**




#### Recommended for...

extreme LEVEL OF TRANSIT	TRAFFIC	AREA	TYPE OF DIRT	
<ul> <li>airports and stations</li> </ul>	<ul> <li>pedestrian</li> </ul>	<ul> <li>outdoor roofed</li> </ul>	<ul> <li>coarse</li> </ul>	****
<ul> <li>shopping centres</li> </ul>	<ul> <li>wheel chairs</li> </ul>	<ul> <li>outdoor</li> </ul>	• fine	**
<ul> <li>hospitals</li> </ul>			<ul> <li>moisture</li> </ul>	*

#### Rubber upper infill is only available in black

#### Rubber colours





### Highlights (I)



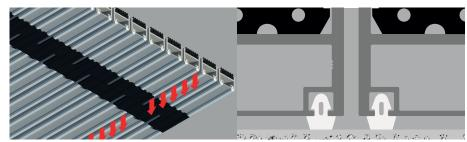
EXPERT is a long-lasting entrance mat that provides an exclusive look to building entrances. It is composed of aluminium profiles in which a cleaning element has been inserted

Its principle of action is as follows: dust particles, small stones, and moisture are detached from the footwear, and get deposited between the profiles of the mat. In this way they are trapped, so that the next visitor will not drag them inside. Every so often it will suffice to simply roll up the mat and remove the captured dirt accumulated in the matwell in which it is housed



EXPERT is supplied completely finished and does not require any type of installation or adjustment, it only has to be housed in its matwell (recessed), in this way

- dirt accumulated between profiles since last cleaning can be easily removed, matwell acts as a collector tank
- · matwell keeps the mat still, otherwise it would be moved by footfall
- matwell ensures that mat surface is flush with the surrounding floor, this prevents people from tripping




The main feature that makes EXPERT superior lies in its innovative connection system between profiles which uses a polyamide hinge, this allows ALL THE DIRT gathered between the profiles to remain deposited at the bottom of the matwell, it will suffice to simply roll up the mat and remove the captured dirt accumulated in the matwell in which it is housed

In the development of EXPERT special emphasis has been placed on sound insulation. In order to achieve total acoustic insulation, a 2,5 mm-thick piece of rubber is inserted by mechanical means into both ends of the bottom of each profile, this prevents any metallic noise from sounding. Acoustic insulation systems that use adhesive foam are less effective than the system used in EXPERT

rexmať

## Highlights (II)



Since some entrances will be crossed whether by people or by some kind of wheeled traffic it will be necessary for the entrance mat to withstand all those loads without being deformed

On the basis of EXPERT we have developed HERCULES, which profile has been reinforced in order to be able to withstand wheeled traffic weighing up to 400 kgs / wheel (dynamic load) and 7000 kgs / 100cm2 (static load)



In accordance with EN 16005 for those entrance mats fitted under a revolving door gap between profiles shouldn't exceed 4 mm Gap between HERCULES profiles is 3 mm, which makes HERCULES the right choice for those cases in need to meet EN standards when it comes to automatic revolving doors



We have all the necessary cutting machinery for the manufacture of mats of any size and shape, however complex they may be

For the manufacture of any mat with a non-rectangular shape there are two alternatives:

- 1. from a blueprint made by a CAD / CAM programme
- 2. by means of a template taken in situ, cutting a rigid material (for example, a piece of PVC flooring, or carpet) in the shape of the matwell

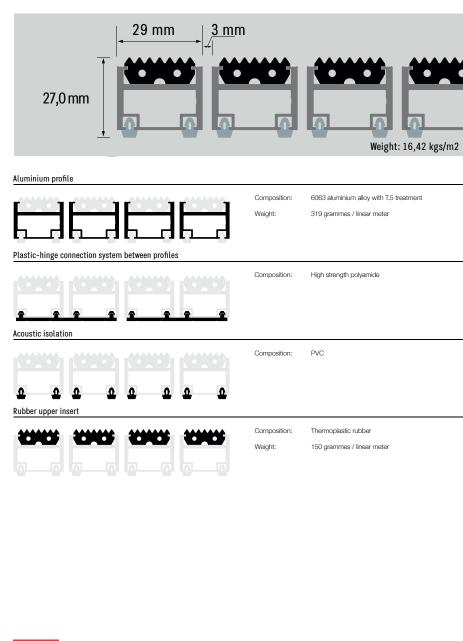
### Position of the model in the range

LEVEL OF TRANSIT AREA	OUTDOORS	ROOFED OUTDOORS	INDOOR	
EXTREME Typical uses: • airports, train stations • shopping centres • hospitals	EXPERT 27 rubber	EXPERT 27 rubber EXPERT 27 carpet	EXPERT 27 carpet	
	EXPERT 27 brushes	EXPERT 27 brushes		
	HERCULES 27 rubber	HERCULES 27 rubber HERCULES 27 carpet	HERCULES 22 carpet	
	HERCULES 27 brushes	HERCULES 27 brushes		
INTENAE	DEVIAT 00 million			
INTENSE	REXMAT 22 rubber	REXMAT 22 rubber REXMAT 22 carpet	REXMAT 22 carpet	
Typical uses: • large companies • supermarkets • office buildings	REXMAT 22 brushes	REXMAT 22 brushes		
	EXPERT 22 rubber	EXPERT 22 rubber		
	EXPERT 22 brushes	EXPERT 22 carpet EXPERT 22 brushes	EXPERT 22 carpet	
HIGH Typical uses: • medium-sized companies • supermarkets	REXMAT 17 rubber	REXMAT 17 rubber		
	REXMAT 17 brushes	REXMAT 17 carpet REXMAT 17 brushes	REXMAT 17 carpet	
	EXPERT 17 rubber	EXPERT 17 rubber		
	EXPERT 17 brushes	EXPERT 17 carpet EXPERT 17 brushes	EXPERT 17 carpet	
MEDIUM	REXMAT 13 rubber	REXMAT 13 rubber		
Typical uses: • small businesses	REXMAT 13 brushes	REXMAT 13 carpet REXMAT 13 brushes	REXMAT 13 carpet	
<ul> <li>neighbourhood communities</li> </ul>				
LIGHT	REXMAT 10 rubber	REXMAT 10 rubber		
Typical uses:		REXMAT 10 carpet	<b>REXMAT 10 carpet</b>	
<ul> <li>personal dwellings</li> <li>small shops</li> </ul>	REXMAT 10 brushes	REXMAT 10 brushes		

rexmať

rexmať

# Technical specifications



rexmať